



Hermon Laboratories Ltd. Harakevet Industrial Zone, Binyamina 30500, Israel Tel. +972-4-6288001 Fax. +972-4-6288277 E-mail: mail@hermonlabs.com

ENVIRONMENTAL TEST REPORT

ACCORDING TO: EN 50130-5:2011 and IEC 60529:89+A1:99

FOR:

Paradox Security Systems Ltd.

EUT:

Passive Infrared (PIR) motion detectors

Models: NV780MX NV780MR (433/868 MHz)

This report is in conformity with ISO/ IEC 17025. The "A2LA Accredited" symbol endorsement applies only to the tests and calibrations that are listed in the scope of Hermon Laboratories accreditation. The test results relate only to the items tested. This test report shall not be reproduced in any form except in full with the written approval of Hermon Laboratories Ltd.



Table of contents

1	Applicant information	3
2	Equipment under test attributes	
3	Manufacturer information	3
4	Test details	
5	EUT description	4
5.1	General information	
5.2	Acceptance criteria	4
5.3	EUT visual inspection and functional check	4
6	Tests summary	5
6.1	Cold (Operational) test procedure and results	7
6.2	Dry heat (Operational) test procedure and results	10
6.3	Damp heat, cyclic (operational) test procedure and results	13
6.4	Degrees of protection against ingress of water indicated by the second characteristic numeral (IPX4 test) Ope - test procedure and results	
6.5	Sinusoidal vibration (operational) test procedure and results	19
6.6	Shock (Operational) test procedure and results	27
6.7	Impact (Operational) test procedure and results	
7	APPENDIX A Test equipment and ancillaries used for tests	40
8	APPENDIX B Test laboratory description	41
9	APPENDIX C Abbreviations and acronyms	41
10	APPENDIX D Tests specifications	42
11	APPENDIX E Measurement uncertainties	43



1 Applicant information

Client name:	Paradox Security Systems Ltd	
Address:	780 INDUSTRIAL BLVD ST-EUSTACHE, QC, CANADA J7R 5V3	
Telephone:	450-491-7444	
Fax:	450-491-1095	
E-mail:	nimrodh@paradox.com	
Contact name:	Mr. Nimrod Herman	

2 Equipment under test attributes

Product name:	Passive Infrared (PIR) motion detectors	
Product type:	Alarm system components	
Models:	NV780MX	NV780MR (433/868 MHz)
Serial numbers:	Prototype	052099
Hardware versions:	462-4004-995	304-2002-996
Software releases:	V1.00	V1.00
Receipt date	20-Dec-15	
*Note: the tested version is	433 MHz	

3 Manufacturer information

Manufacturer name:	Paradox Security Systems Ltd
Address:	780 INDUSTRIAL BLVD ST-EUSTACHE, QC, CANADA J7R 5V3
Telephone:	450-491-7444
Fax:	450-491-1095
E-Mail:	nimrodh@paradox.com
Contact name:	Mr. Nimrod Herman

4 Test details

Project ID:	27422
Location:	Hermon Laboratories Ltd. Harakevet Industrial Zone, Binyamina 30500, Israel
Test started:	20-Dec-15
Test completed:	30-Dec-15
Test specifications:	EN 50130-5:2011 and IEC 60529:89+A1:99



5 EUT description

5.1 General information

The Equipment Under Test (EUT) are NV780MX - Passive Infrared (PIR) hardwired motion detector and NV780MR (433/868 MHz) - Passive Infrared (PIR) wireless motion detector.

The detectors are classified Security Grade 2, Environmental Class IVA, fixed equipment.

The tested version is 433 MHz (for NV780MR).

5.2 Acceptance criteria

The EUT shall not sustain any physical damage or deterioration when subjected to Temperature , Humidity, Water, Sinusoidal vibration, Shock and Impact conditions expected in its application environment. No water ingression is admitted.

Before/after each test the EUT should pass the BDT (Basic detection test per EN 50131-2-2). No any un-wanted signals and messages are accepted during operational tests. Alarm message is accepted during Impact test.

5.3 EUT visual inspection and functional check

The functional check is performed to verify that the EUT operates properly or within acceptable performance degradation if any.

Before and after each test, the EUT was visually inspected by the HL engineers and a BDT was performed.



6 Tests summary

Test	Status
EN 50130-5:2011	
Cold (Operational) test	Pass
EN 50130-5:2011	
Dry heat (Operational) test	Pass
EN 50130-5:2011	
Damp heat cyclic (operational) test	Pass
IEC 60529:89+A1:99	
IP X4: Water splashing (Operational) test	Pass
EN 50130-5:2011	
Sinusoidal vibration (Operational) test	Pass
EN 50130-5:2011	
Shock (Operational) test	Pass
EN 50130-5:2011	
Impact (Operational) test	Pass

Note:

The tests according to EN 50130-5 Clause 9, 13, 17 and 23 were not tested for the new version of the products (NV780MR and NV780MX) based on similarity with product variants (NV780 and NVR780) already tested according to EN 50130-5, Clause 9, 13, 17 and 23. The similarity evaluation is done inside the EN 50131-2-2 test report.



Date	File No.	Prepared	Reviewed and approved	Amendment Description
25-Feb-16	PARENV_27422_Rev1	Miss. Anna Gorovoy, Environmental Certification Engineer	Mr. Mihaeli Feldmann, Environmental Group Manager	A note was added on page 5.
04-Jan-16	PARENV_27422	Miss. Anna Gorovoy, Environmental Certification Engineer	Mr. Mihaeli Feldmann, Environmental Group Manager	Original report



Test specification:	Cold (Operational) test		
Test procedure:	TEST SPECIFICATION: EN 50130-5:2011		
-	TABLE: Table 3		
	ENVIRONMENTAL CLASS IV	Ά.	
	TEST METHOD: IEC 60068-2-1		
	Test Ad: Cold heat-dissipating specimen with gradual change of temperature		
Test mode:	Compliance	Verdict: PASS	
Test Date:	25-Dec-15 - 26-Dec-15	verdict.	PASS
Atmospheric conditions	Temperature: 24 °C	Air Pressure: 1020 hPa	Relative Humidity: 52 %
during the test:	-		-
Remarks:	÷	·	•

6.1 Cold (Operational) test procedure and results

6.1.1 Test purpose

The test was performed to demonstrate the EUT ability to function correctly at low ambient temperatures appropriate to the anticipated service environment.

6.1.2 Test procedure

- **6.1.2.1** After BDT, the operational EUTs were placed in the testing chamber, as presented in Photograph 6.1.1.
- **6.1.2.2** The chamber temperature was adjusted to +25°C.
- 6.1.2.3 The temperature in the testing chamber was lowered to -40°C at a 1°C/min cooling rate.
- 6.1.2.4 The EUTs were subjected to a temperature of -40°C for 16 hours.
- 6.1.2.5 At the end of exposure period, the chamber temperature was raised to +25°C at a 1°C/min heating rate.
- **6.1.2.6** The air chamber temperature monitoring is presented in Plot 6.1.1.
- 6.1.2.7 A BDT and a visual inspection were performed.

6.1.3 Test results

Table 6.1.1 Test results

Observation	Verdict
No structural or mechanical damages were registered during the visual inspection.	
BDT passed.	Deee
No change in system status (armed).	Pass
The EUT passed the cold (operational) test.	

Reference numbers of test equipment used:


HL 3990 HL 4019

Full description is given in Appendix A.



Test specification:	Cold (Operational) test		
Test procedure:	TEST SPECIFICATION: EN 50130-5:2011		
-	TABLE: Table 3		
	ENVIRONMENTAL CLASS IV	Ά.	
	TEST METHOD: IEC 60068-2-1		
	Test Ad: Cold heat-dissipating specimen with gradual change of temperature		
Test mode:	Compliance	Verdict: PASS	
Test Date:	25-Dec-15 - 26-Dec-15	verdict.	PASS
Atmospheric conditions	Temperature: 24 °C	Air Pressure: 1020 hPa	Relative Humidity: 52 %
during the test:	-		-
Remarks:	÷	·	•

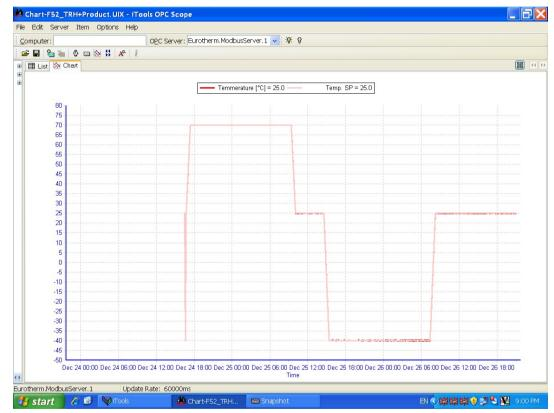
Photograph 6.1.1 The EUTs in the low temperature chamber





Test specification:	Cold (Operational) test		
Test procedure:	TEST SPECIFICATION: EN 50130-5:2011		
	TABLE: Table 3		
	ENVIRONMENTAL CLASS IV	A	
	TEST METHOD: IEC 60068-2-1		
	Test Ad: Cold heat-dissipating specimen with gradual change of temperature		
Test mode:	Compliance	Verdict: PASS	
Test Date:	25-Dec-15 - 26-Dec-15	verdict.	PASS
Atmospheric conditions	Temperature: 24 °C	Air Pressure: 1020 hPa	Relative Humidity: 52 %
during the test:	-		-
Remarks:			

Plot 6.1.1 Temperature monitoring during the cold (operational) test (2nd part of the plot)





Test specification:	Dry heat (Operational) tes	st	
Test procedure:	TEST SPECIFICATION: EN 50130-5:2011		
-	TABLE: Table 1		
	ENVIRONMENTAL CLASS IV	Ά	
	TEST METHOD: IEC 60068-2-2		
	Test Bd: Dry heat for heat-dissipating specimens with gradual change of temperature		
Test mode:	Compliance	Verdict: PASS	
Test Date:	24-Dec-15 - 25-Dec-15	verdict.	PASS
Atmospheric conditions	Temperature: 24 °C Air Pressure: 1022 hPa Relative Humidity: 52 %		
during the test:	-		-
Remarks:	÷	·	•

6.2 Dry heat (Operational) test procedure and results

6.2.1 Test purpose

The test was performed to demonstrate the EUT ability to function correctly at high ambient temperatures, which may occur for short periods in the anticipated service environment.

6.2.2 Test procedure

- **6.2.2.1** After BDT, the operational EUTs were placed in the testing chamber, as presented in Photograph 6.2.1.
- **6.2.2.2** The chamber temperature was adjusted to +25°C.
- 6.2.2.3 The temperature in the testing chamber was raised to +70°C at a 1°C/min heating rate.
- 6.2.2.4 The EUTs were subjected to a temperature of+70°C for 16 hours.
- 6.2.2.5 At the end of exposure period, the chamber temperature was lowered to +25°C at a 1°C/min cooling rate.
- **6.2.2.6** The air chamber temperature monitoring is presented in Plot 6.2.1.
- 6.2.2.7 BDT and a visual inspection were performed.

6.2.3 Test results

Table 6.2.1 Test results

Observation	
No structural or mechanical damages were registered during the visual inspection.	
BDT passed.	Deee
No change in system status (armed).	Pass
The EUT passed the dry heat (operational) test.	

Reference numbers of test equipment used:


HL 3990 HL 4019

Full description is given in Appendix A.



Test specification:	Dry heat (Operational) test				
Test procedure:	TEST SPECIFICATION: EN 50130-5:2011				
-	TABLE: Table 1	TABLE: Table 1			
	ENVIRONMENTAL CLASS IV	A			
	TEST METHOD: IEC 60068-2-2				
	Test Bd: Dry heat for heat-dissipating specimens with gradual change of temperature				
Test mode:	Compliance	- Verdict: PASS			
Test Date:	24-Dec-15 - 25-Dec-15				
Atmospheric conditions	Temperature: 24 °CAir Pressure: 1022 hPaRelative Humidity: 52 %				
during the test:					
Remarks:					

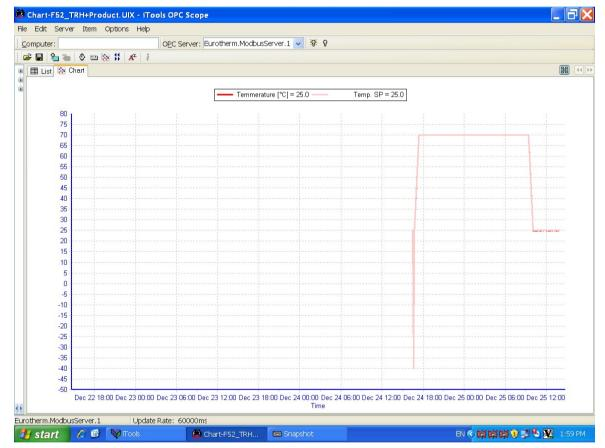
Photograph 6.2.1 The EUTs in the high temperature chamber





Test specification:	Dry heat (Operational) test				
Test procedure:	TEST SPECIFICATION: EN 50130-5:2011				
-	TABLE: Table 1				
	ENVIRONMENTAL CLASS IV	A			
	TEST METHOD: IEC 60068-2-2				
	Test Bd: Dry heat for heat-dissipating specimens with gradual change of temperature				
Test mode:	Compliance				
Test Date:	24-Dec-15 - 25-Dec-15	- Verdict: PASS			
Atmospheric conditions	Temperature: 24 °CAir Pressure: 1022 hPaRelative Humidity: 52 %				
during the test:					
Remarks:					

Plot 6.2.1 Temperature monitoring during the dry heat (operational) test





Test specification:	Damp heat cyclic (operational) test				
Test procedure:	TEST SPECIFICATION: EN 50130-5:2011				
-	TABLE: Table 7	TABLE: Table 7			
	ENVIRONMENTAL CLASS: IN	/A			
	TEST METHOD: IEC 60068-2	TEST METHOD: IEC 60068-2-30			
	Test Db and guidance: Damp heat cyclic (12+12 hour cycle)				
Test mode:	Compliance				
Test Date:	21-Dec-15 - 23-Dec-15	Verdict: PASS			
Atmospheric conditions	Temperature: 25 °CAir Pressure: 1025 hPaRelative Humidity: 45 %				
during the test:					
Remarks:					

6.3 Damp heat, cyclic (operational) test procedure and results

6.3.1 Test purpose

The test was performed to demonstrate the EUT immunity to an environment with high relative humidity, where condensation occurs on the equipment.

6.3.2 Test procedure

- 6.3.2.1 After BDT, the operational EUTs were placed into the testing chamber, as presented in Photograph 6.3.1.
- 6.3.2.2 The EUTs were continuously operating during the entire duration of the test.
- 6.3.2.3 The chamber temperature was adjusted to +25°C and relative humidity was increased to 95%.
- **6.3.2.4** The chamber temperature was raised to +55°C within a period of 3 hours. During this period relative humidity was maintained 95%.
- 6.3.2.5 These conditions (+55°C and at least 93% RH) were maintained for a duration of 9 hours.
- **6.3.2.6** The chamber temperature was lowered to +25°C within 3 hours. During this period relative humidity was maintained at 95%.
- **6.3.2.7** These conditions (+25°C and 95% RH) were maintained for a duration of 9 hours.
- 6.3.2.8 The steps of Paragraphs 6.3.2.4 to 6.3.2.7 were repeated.
- **6.3.2.9** A visual inspection and BDT were performed.
- **6.3.2.10** The humidity and temperature measuring results are presented in Plot 6.3.1.

6.3.3 Test results

Table 6.3.1 Test results

Observation	Verdict
No structural or mechanical damages were registered during the visual inspections.	
BDT passed.	Pass
No change in system status (armed).	

Reference numbers of test equipment used:

HL 3898 HL 4755

Full description is given in Appendix A.



Test specification:	Damp heat cyclic (operational) test				
Test procedure:	TEST SPECIFICATION: EN 50130-5:2011				
-	TABLE: Table 7				
	ENVIRONMENTAL CLASS: I	VA			
	TEST METHOD: IEC 60068-2-30				
	Test Db and guidance: Damp heat cyclic (12+12 hour cycle)				
Test mode:	Compliance	Verdict: PASS			
Test Date:	21-Dec-15 - 23-Dec-15				
Atmospheric conditions	Temperature: 25 °CAir Pressure: 1025 hPaRelative Humidity: 45 %				
during the test:					
Remarks:	·		·		

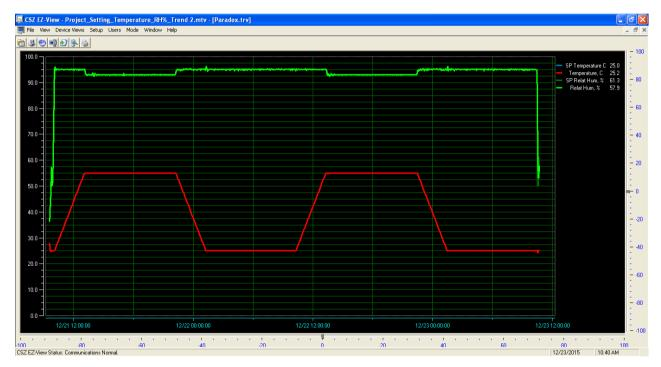
Photograph 6.3.1 The EUTs in the humidity chamber





Test specification:	Damp heat cyclic (operational) test				
Test procedure:	TEST SPECIFICATION: EN 50130-5:2011				
-	TABLE: Table 7				
	ENVIRONMENTAL CLASS: IN	/A			
	TEST METHOD: IEC 60068-2-30				
	Test Db and guidance: Damp heat cyclic (12+12 hour cycle)				
Test mode:	Compliance				
Test Date:	21-Dec-15 - 23-Dec-15	Verdict: PASS			
Atmospheric conditions	Temperature: 25 °CAir Pressure: 1025 hPaRelative Humidity: 45 %				
during the test:					
Remarks:					

Plot 6.3.1 Temperature and relative humidity monitoring during the damp heat cyclic (operational) test





Test specification:	IP X4: Water splashing (Operational) test			
Test procedure:	STANDARD: IEC 60529 METHOD: IPX4, Water splashing Section: 14.2.4			
Test mode:	Compliance	Verdict: PASS		
Test Date:	30-Dec-15			
Atmospheric conditions during the test:	Temperature: 25 °C	Air Pressure: 1012 hPa	Relative Humidity: 50 %	
Remarks:		·	·	

6.4 Degrees of protection against ingress of water indicated by the second characteristic numeral (IPX4 test) Operational - test procedure and results

6.4.1 Test purpose

The test was performed to verify that the EUT withstands water penetration under water splashing.

6.4.2 Test procedure

- **6.4.2.1** After BDT, the operational EUTs were placed on the testing table.
- **6.4.2.2** The enclosure was sprayed from the hand-held test device from all practicable direction, as presented in Photograph 6.4.1.
- **6.4.2.3** The EUTs were sprayed with water at a delivery rate of 10.5 l/min for 10 minutes. The test conditions are presented in Table 6.4.2.
- **6.4.2.4** After which, the EUTs were removed from the spraying place and an internal visual inspection was performed, as presented in Photograph 6.4.2.

6.4.3 Test results

Table 6.4.1 Test results

Observation	Verdict
No water penetration within the enclosure was noticed.	
No any un-intentional signals or messages recorded.	Pass
BDT test passed before and after test.	

Reference numbers of test equipment used:

HL 2663 HL 2143 HL 3633

Full description is given in Appendix A.



Test specification:	IP X4: Water splashing (Operational) test		
Test procedure:	STANDARD: IEC 60529 METHOD: IPX4, Water splashing Section: 14.2.4		
Test mode:	Compliance	Verdict: PASS	
Test Date:	30-Dec-15		
Atmospheric conditions during the test:	Temperature: 25 °C	Air Pressure: 1012 hPa	Relative Humidity: 50 %
Remarks:	•	÷	

Table 6.4.2 Water splashing test severity

Test means	Water pressure	Water flow rate	Distance to enclosure	Test duration
	kPa	l/min	m	min
Water splashing IPX4	100	10.5	0.3-0.5	10

Photograph 6.4.1 The EUTs under splashing water





Test specification:	IP X4: Water splashing (Operational) test		
Test procedure:	STANDARD: IEC 60529 METHOD: IPX4, Water splashing Section: 14.2.4		
Test mode:	Compliance	Vardiate	DASS
Test Date:	30-Dec-15	Verdict: PASS	
Atmospheric conditions during the test:	Temperature: 25 °C	Air Pressure: 1012 hPa	Relative Humidity: 50 %
Remarks:	÷		

Photograph 6.4.2 The EUT's internal visual inspection





Test specification:	Sinusoidal vibration (Ope	erational) test		
Test procedure:	TEST SPECIFICATION: EN 50130-5:2011			
-	TABLE: Table 16			
	ENVIRONMENTAL CLASS: IN	/A		
	TEST METHOD: IEC 60068-2-6			
	Test Fc: Vibration (sinusoidal)			
Test mode:	Compliance	Verdict:	PASS	
Test Date:	20-Dec-15	verdict.	PA33	
Atmospheric conditions	Temperature: 24 °C	Air Pressure: 1023 hPa	Relative Humidity: 49 %	
during the test:				
Remarks:	·	·		

6.5 Sinusoidal vibration (operational) test procedure and results

6.5.1 Test purpose

The test was performed to demonstrate the EUT ability to withstand the long-term effects of vibration at levels appropriate to the service environment.

6.5.2 Test procedure

- **6.5.2.1** After BDT the EUTs in operational mode and the control accelerometer were installed on the vibration test system, as presented in Figure 6.5.1 and Photograph 6.5.1.
- **6.5.2.2** The required vibration level was applied to the operational EUTs along the vertical axis, according to EN 50130-5 standard Class IV requirements, as presented in Table 6.5.2.
- **6.5.2.3** The Paragraphs 6.5.2.1 and 6.5.2.2 were repeated along the transverse and longitudinal axes, as presented in Figure 6.5.1, Photograph 6.5.2 and Photograph 6.5.3.
- **6.5.2.4** The control accelerometer signal was monitored and results are presented in Plots from 6.5.1 to 6.5.3.
- **6.5.2.5** A visual inspection and a BDT were performed after the sinusoidal vibration test.

6.5.3 Test results

Table 6.5.1 Test results

Observation	Verdict
No structural or mechanical damages were registered during the visual inspection.	
All BDT passed.	Deee
No change in system status (armed).	Pass
The EUT passed the sinusoidal vibration test (operational).	

Reference numbers of test equipment used:

HL 2190	HL 3460	HL 4020	HL 4888	HL 3953	HL 3960
---------	---------	---------	---------	---------	---------

Full description is given in Appendix A.



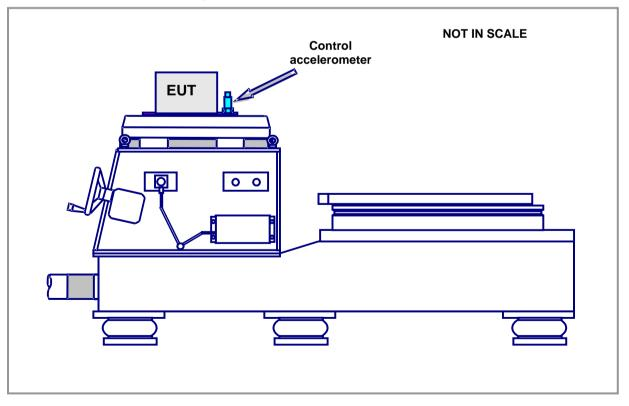
Test specification:	Sinusoidal vibration (Operational) test			
Test procedure:	TEST SPECIFICATION: EN 50130-5:2011			
-	TABLE: Table 16			
	ENVIRONMENTAL CLASS: IN	/A		
	TEST METHOD: IEC 60068-2-6			
	Test Fc: Vibration (sinusoidal)			
Test mode:	Compliance	Verdict:	PASS	
Test Date:	20-Dec-15	verdict.	PA35	
Atmospheric conditions	Temperature: 24 °C	Air Pressure: 1023 hPa	Relative Humidity: 49 %	
during the test:			_	
Remarks:				

Table 6.5.2 Sinusoidal vibration test profile (operational)

Frequency range, Hz	Frequency, Hz	Displacement, (mm) Peak-Peak	Velocity, (m/s) Peak	Acceleration, (m/s ²) Peak	Duration (per each axis) min
10 150	10	2.533	0.080	5.000	07.50
10-150	150	0.011	0.005	5.000	07:50

Note: Number of sweep cycles / axis / functional mode =1 cycle (1 Octave / min).







Test specification:	Sinusoidal vibration (Ope	rational) test		
Test procedure:	TEST SPECIFICATION: EN 50130-5:2011			
-	TABLE: Table 16			
	ENVIRONMENTAL CLASS: IN	/A		
	TEST METHOD: IEC 60068-2-6			
	Test Fc: Vibration (sinusoidal)			
Test mode:	Compliance	Verdict:	PASS	
Test Date:	20-Dec-15	verdict.	FA33	
Atmospheric conditions	Temperature: 24 °C	Air Pressure: 1023 hPa	Relative Humidity: 49 %	
during the test:				
Remarks:				

Photograph 6.5.1 Sinusoidal vibration test setup (vertical axis)





Test specification:	Sinusoidal vibration (Ope	rational) test		
Test procedure:	TEST SPECIFICATION: EN 50130-5:2011			
-	TABLE: Table 16			
	ENVIRONMENTAL CLASS: IN	/A		
	TEST METHOD: IEC 60068-2-6			
	Test Fc: Vibration (sinusoidal)			
Test mode:	Compliance	Verdict:	PASS	
Test Date:	20-Dec-15	verdict.	PA33	
Atmospheric conditions	Temperature: 24 °C	Air Pressure: 1023 hPa	Relative Humidity: 49 %	
during the test:				
Remarks:				


Photograph 6.5.2 Sinusoidal vibration test setup (transverse axis)





Test specification:	Sinusoidal vibration (Ope	rational) test		
Test procedure:	TEST SPECIFICATION: EN 50130-5:2011			
-	TABLE: Table 16			
	ENVIRONMENTAL CLASS: IN	/A		
	TEST METHOD: IEC 60068-2-6			
	Test Fc: Vibration (sinusoidal)			
Test mode:	Compliance	Verdict:	PASS	
Test Date:	20-Dec-15	verdict.	PA33	
Atmospheric conditions	Temperature: 24 °C	Air Pressure: 1023 hPa	Relative Humidity: 49 %	
during the test:				
Remarks:				

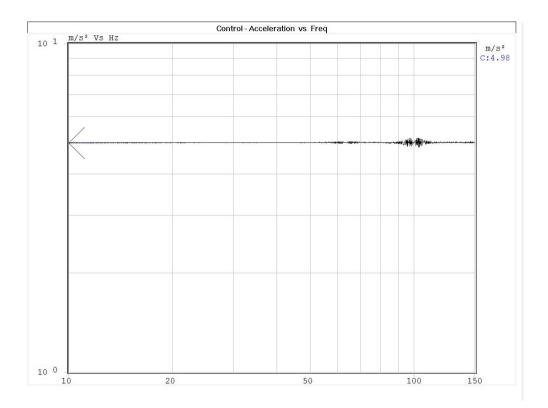
Photograph 6.5.3 Sinusoidal vibration test setup (longitudinal axis)





Test specification:	Sinusoidal vibration (Operational) test			
Test procedure:	TEST SPECIFICATION: EN 50130-5:2011			
-	TABLE: Table 16			
	ENVIRONMENTAL CLASS: IN	/A		
	TEST METHOD: IEC 60068-2-6			
	Test Fc: Vibration (sinusoidal)			
Test mode:	Compliance	Verdict:	PASS	
Test Date:	20-Dec-15	verdict.	PA33	
Atmospheric conditions	Temperature: 24 °C	Air Pressure: 1023 hPa	Relative Humidity: 49 %	
during the test:	-		-	
Remarks:	·			

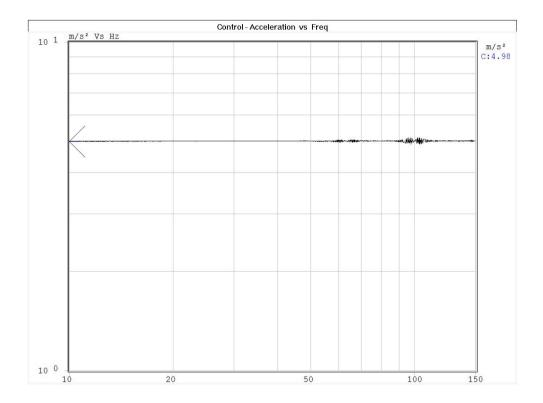
Plot 6.5.1 Sinusoidal vibration along vertical axis (operational)





Test specification:	Sinusoidal vibration (Operational) test			
Test procedure:	TEST SPECIFICATION: EN 50130-5:2011			
	TABLE: Table 16			
	ENVIRONMENTAL CLASS:	IVA		
	TEST METHOD: IEC 60068-2-6			
	Test Fc: Vibration (sinusoida	l)		
Test mode:	Compliance	Verdict:	PASS	
Test Date:	20-Dec-15	veraict.	PASS	
Atmospheric conditions	Temperature: 24 °C	Air Pressure: 1023 hPa	Relative Humidity: 49 %	
during the test:	-			
Remarks:	÷			

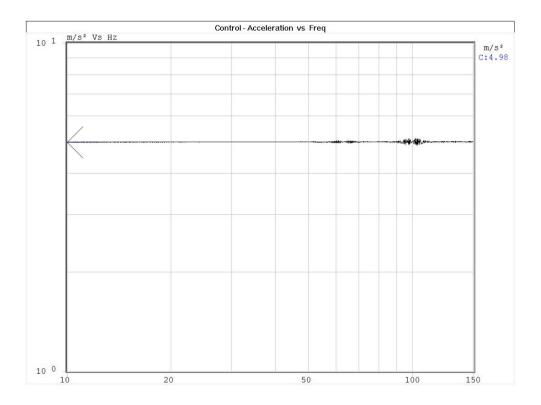
Plot 6.5.2 Sinusoidal vibration along transverse axis (operational)





Test specification:	Sinusoidal vibration (Operational) test			
Test procedure:	TEST SPECIFICATION: EN 50130-5:2011			
-	TABLE: Table 16			
	ENVIRONMENTAL CLASS: IN	/A		
	TEST METHOD: IEC 60068-2-6			
	Test Fc: Vibration (sinusoidal)			
Test mode:	Compliance	Verdict:	PASS	
Test Date:	20-Dec-15	verdict.	PA33	
Atmospheric conditions	Temperature: 24 °C	Air Pressure: 1023 hPa	Relative Humidity: 49 %	
during the test:	-		-	
Remarks:	·			

Plot 6.5.3 Sinusoidal vibration along longitudinal axis (operational)





Test specification:	Shock (Operational) test			
Test procedure:	TEST SPECIFICATION: EN 50130-5:2011			
-	TABLE: Table 13			
	ENVIRONMENTAL CLASS: IN	/A		
	TEST METHOD: IEC 60068-2-27			
	Test Ea and guidance: Shock			
Test mode:	Compliance	Verdict:	PASS	
Test Date:	20-Dec-15	verdict.	PA33	
Atmospheric conditions	Temperature: 24 °C	Air Pressure: 1023 hPa	Relative Humidity: 49 %	
during the test:	-		_	
Remarks:	÷	·	•	

6.6 Shock (Operational) test procedure and results

6.6.1 Test purpose

This test was performed to demonstrate the EUT immunity to mechanical shocks, which are likely to occur, in the service environment.

6.6.2 Test procedure

- **6.6.2.1** After BDT, the EUTs in operational mode were fastened to the shaker's armature, as presented in Figure 6.6.1 and Photograph 6.6.1.
- **6.6.2.2** The shocks were applied to the operational EUTs along the vertical axis, according to EN 50130-5 standard Class IVA, as presented in Table 6.6.2.
- **6.6.2.3** The Paragraphs 6.6.2.1 and 6.6.2.2 were repeated along the transverse and longitudinal axes, as presented in Figure 6.6.1, Photograph 6.6.2 and Photograph 6.6.3.
- **6.6.2.4** The control accelerometer signal was monitored and results are presented in Plots from 6.6.1 to 6.6.6.
- 6.6.2.5 A visual inspection followed by BDT was performed.

6.6.3 Test results

Table 6.6.1 Test results

Observation	Verdict
No structural or mechanical damages were registered during the visual inspection.	
All BDT passed.	Deee
No un intentional signals or messages, no change in system status (armed).	Pass
The EUTs passed the shock operational test.	

Reference numbers of test equipment used:

HL 2190	HL 3460	HL 4020	HL 4888	HL 3953	HL 3960
---------	---------	---------	---------	---------	---------

Full description is given in Appendix A.



Test specification:	Shock (Operational) test		
Test procedure:	TEST SPECIFICATION: EN 50130-5:2011		
-	TABLE: Table 13		
	ENVIRONMENTAL CLASS: IN	/A	
	TEST METHOD: IEC 60068-2	-27	
	Test Ea and guidance: Shock		
Test mode:	Compliance	Verdict:	PASS
Test Date:	20-Dec-15	verdict.	FA33
Atmospheric conditions	Temperature: 24 °C	Air Pressure: 1023 hPa	Relative Humidity: 49 %
during the test:	-		_
Remarks:			

Table 6.6.2 Shock test specification (Operational)

Parameter	Unit	Severity
Amplitude	m/s²	920
Pulse type	N/A	half sine
Pulse width	ms	6
Direction of shocks	$\pm Z$, $\pm X$, $\pm Y$	6
Number of pulses per direction	N/A	3
Total number of pulses	N/A	18

*<u>Note</u>: Per EN50130-5 formula A[m/s²]=1000-200xM [kg].

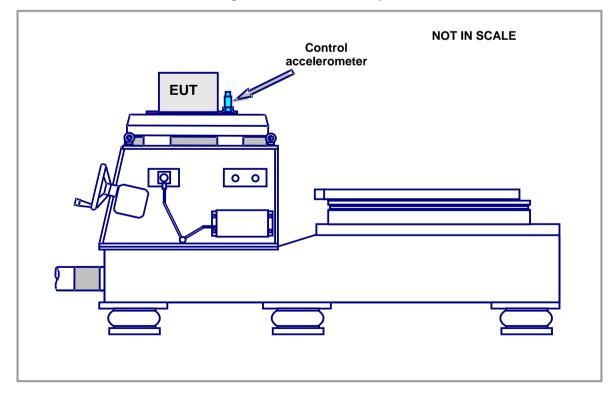


Figure 6.6.1 Shock test setup



Test specification:	Shock (Operational) test		
Test procedure:	TEST SPECIFICATION: EN 50130-5:2011		
-	TABLE: Table 13		
	ENVIRONMENTAL CLASS: IN	/A	
	TEST METHOD: IEC 60068-2	-27	
	Test Ea and guidance: Shock		
Test mode:	Compliance	Verdict:	PASS
Test Date:	20-Dec-15	verdict.	PA33
Atmospheric conditions	Temperature: 24 °C	Air Pressure: 1023 hPa	Relative Humidity: 49 %
during the test:	-		_
Remarks:	÷	·	•

Photograph 6.6.1 Shock test setup (vertical axis)





Test specification:	Shock (Operational) test		
Test procedure:	TEST SPECIFICATION: EN 50130-5:2011		
	TABLE: Table 13		
	ENVIRONMENTAL CLASS: IN	/A	
	TEST METHOD: IEC 60068-2	-27	
	Test Ea and guidance: Shock		
Test mode:	Compliance	Verdict:	PASS
Test Date:	20-Dec-15	verdict.	FA33
Atmospheric conditions	Temperature: 24 °C	Air Pressure: 1023 hPa	Relative Humidity: 49 %
during the test:			_
Remarks:			

Photograph 6.6.2 Shock test setup (transverse axis)





Test specification:	Shock (Operational) test		
Test procedure:	TEST SPECIFICATION: EN 50130-5:2011		
-	TABLE: Table 13		
	ENVIRONMENTAL CLASS: IN	/A	
	TEST METHOD: IEC 60068-2-27		
	Test Ea and guidance: Shock		
Test mode:	Compliance	Verdict:	PASS
Test Date:	20-Dec-15	verdici.	PASS
Atmospheric conditions	Temperature: 24 °C	Air Pressure: 1023 hPa	Relative Humidity: 49 %
during the test:			
Remarks:	÷	·	

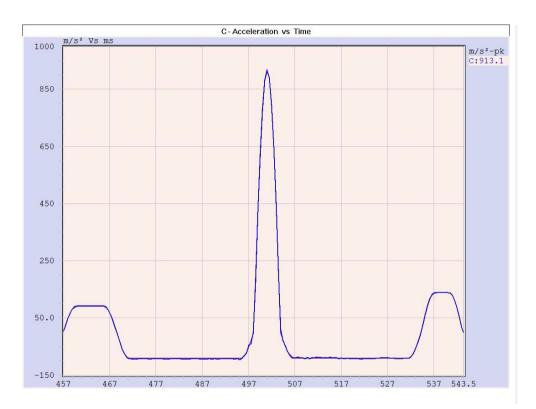
Photograph 6.6.3 Shock test setup (longitudinal axis)





Test specification:	Shock (Operational) test		
Test procedure:	TEST SPECIFICATION: EN 50130-5:2011		
-	TABLE: Table 13		
	ENVIRONMENTAL CLASS: IN	/A	
	TEST METHOD: IEC 60068-2-27		
	Test Ea and guidance: Shock		
Test mode:	Compliance	Verdict:	PASS
Test Date:	20-Dec-15	verdict.	PASS
Atmospheric conditions	Temperature: 24 °C	Air Pressure: 1023 hPa	Relative Humidity: 49 %
during the test:			
Remarks:	·		

Plot 6.6.1 The positive shock pulse along vertical axis (operational)





Test specification:	Shock (Operational) test		
Test procedure:	TEST SPECIFICATION: EN 50130-5:2011		
	TABLE: Table 13		
	ENVIRONMENTAL CLASS: IN	VA	
	TEST METHOD: IEC 60068-2-27		
	Test Ea and guidance: Shock		
Test mode:	Compliance	Verdict: PASS	
Test Date:	20-Dec-15	verdict.	PASS
Atmospheric conditions	Temperature: 24 °C	Air Pressure: 1023 hPa	Relative Humidity: 49 %
during the test:			_
Remarks:	·		·

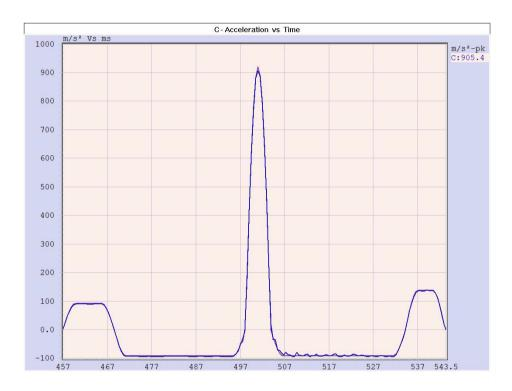
Plot 6.6.2 The negative shock pulse along vertical axis (operational)





Test specification:	Shock (Operational) test		
Test procedure:	TEST SPECIFICATION: EN 50130-5:2011		
-	TABLE: Table 13		
	ENVIRONMENTAL CLASS: IN	/A	
	TEST METHOD: IEC 60068-2-27		
	Test Ea and guidance: Shock		
Test mode:	Compliance	Verdict:	PASS
Test Date:	20-Dec-15	verdict.	PASS
Atmospheric conditions	Temperature: 24 °C	Air Pressure: 1023 hPa	Relative Humidity: 49 %
during the test:			
Remarks:	·		

Plot 6.6.3 The positive shock pulse along transverse axis (operational)





Test specification:	Shock (Operational) test		
Test procedure:	TEST SPECIFICATION: EN 50130-5:2011		
	TABLE: Table 13		
	ENVIRONMENTAL CLASS: IN	VA	
	TEST METHOD: IEC 60068-2-27		
	Test Ea and guidance: Shock		
Test mode:	Compliance	Verdict: PASS	
Test Date:	20-Dec-15	verdict.	PASS
Atmospheric conditions	Temperature: 24 °C	Air Pressure: 1023 hPa	Relative Humidity: 49 %
during the test:	-		_
Remarks:	·		·

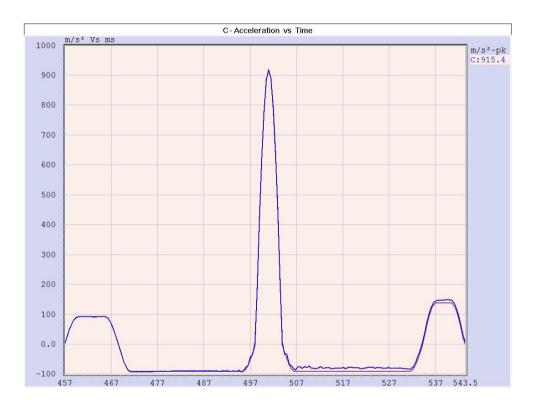
Plot 6.6.4 The negative shock pulse along transverse axis (operational)





Test specification:	Shock (Operational) test		
Test procedure:	TEST SPECIFICATION: EN 50130-5:2011		
-	TABLE: Table 13		
	ENVIRONMENTAL CLASS: IN	/A	
	TEST METHOD: IEC 60068-2-27		
	Test Ea and guidance: Shock		
Test mode:	Compliance	Verdict:	PASS
Test Date:	20-Dec-15	verdict.	PASS
Atmospheric conditions	Temperature: 24 °C	Air Pressure: 1023 hPa	Relative Humidity: 49 %
during the test:			
Remarks:	·		

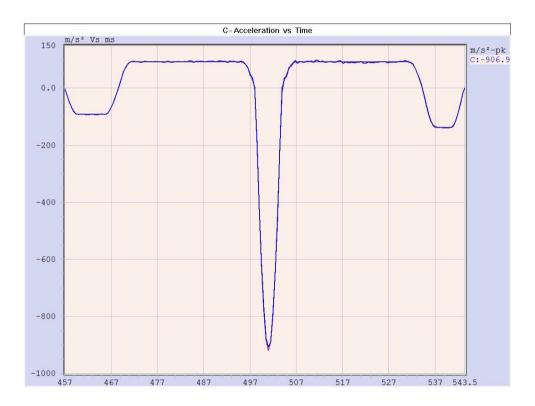
Plot 6.6.5 The positive shock pulse along longitudinal axis (Operational)





Test specification:	Shock (Operational) test		
Test procedure:	TEST SPECIFICATION: EN 50130-5:2011		
-	TABLE: Table 13		
	ENVIRONMENTAL CLASS: IN	/A	
	TEST METHOD: IEC 60068-2-27		
	Test Ea and guidance: Shock		
Test mode:	Compliance	Verdict:	PASS
Test Date:	20-Dec-15	verdict.	PA33
Atmospheric conditions	Temperature: 24 °C	Air Pressure: 1023 hPa	Relative Humidity: 49 %
during the test:			
Remarks:	·		

Plot 6.6.6 The negative shock pulse along longitudinal axis (Operational)





Test specification:	Impact (Operational) test		
Test procedure:	TEST SPECIFICATION: EN 50130-5:2011		
-	TABLE: Table 14		
	ENVIRONMENTAL CLASS: I	VA	
	TEST METHOD: IEC 60068-2	2-75	
	Test Eh: Hammer tests		
Test mode:	Compliance	Verdict:	DACC
Test Date:	20-Dec-15	verdict:	PASS
Atmospheric conditions	Temperature: 23 °C	Air Pressure: 1023 hPa	Relative Humidity: 45 %
during the test:	-		
Remarks:			

6.7 Impact (Operational) test procedure and results

6.7.1 Test purpose

The impact test was performed to demonstrate EUT immunity to mechanical impacts upon the surface, which it may sustain in the normal service environment.

6.7.2 Test procedure

- 6.7.2.1 After BDT, The EUTs were installed in their operational position, as presented in Photograph 6.7.1.
- **6.7.2.2** The EUTs were subjected to impacts (according to Table 6.7.1) from a small hemispherical hammer-head on any exposed surfaces of the each EUT.
- **6.7.2.3** A visual inspection followed by BDT was performed after the impact test.

6.7.3 Test results

Table 6.7.1 Test results

Observation	Verdict
No structural or mechanical damages were registered during the visual inspection.	
No any unwanted signals or messages recorded.	
BDT passed.	Pass
The EUT passed the impact test.	

Reference numbers of test equipment used:

HL 3013

Full description is given in Appendix A.



Test specification:	Impact (Operational) test			
Test procedure:	TEST SPECIFICATION: EN 50130-5:2011			
	TABLE: Table 14	TABLE: Table 14		
	ENVIRONMENTAL CLASS	: IVA		
	TEST METHOD: IEC 60068	TEST METHOD: IEC 60068-2-75		
	Test Eh: Hammer tests			
Test mode:	Compliance	Verdict:	PASS	
Test Date:	20-Dec-15	verdict.	PASS	
Atmospheric conditions	Temperature: 23 °C	Air Pressure: 1023 hPa	Relative Humidity: 45 %	
during the test:	-			
Remarks:	·	·	·	

Table 6.7.2 Impact test configuration

EUT name	Impact energy (J)	Number of points	Number of impacts per point	Number of exposed surfaces
NV780MX	1	5	3	5
NV780MR	1	5	3	5


Photograph 6.7.1 Impact test setup





7 APPENDIX A Test equipment and ancillaries used for tests

HL No	Description	Manufacturer	Model	Ser. No.	Last Cal./Check	Due Cal./Check
3990	Temperature & Humidity chamber, -73 to 177 degr.C, 20 to 95 % RH	Thermotron	F-52- CHMV-25- 25-2	28795	04-Mar-15	04-Mar-16
3898	Temperature & Humidity chamber, Temp. from -73 to +190 °C, Humidity from 10 to 98% RH	Cincinnati Sub- Zero	ZPHS-16- 2-2-H/AC	ZP094195 1	02-Apr-15	02-Apr-16
4019	Temp. & Humidity Meter, (-50 - +70) deg, (20 - 99)% RH	Mad Electronics	HTC-1	NA	18-Jun-15	18-Jun-16
4755	Digital Hygrometer / Thermometer, (0 to +50) deg., (20 to 99) %RH	WESTERN Humidor Corporation	Caliber 4	NA	02-Nov-15	02-Nov-16
2663	Flowmeter, 12-115 LPM	Blue-White Industries Ltd	F-451	0403	04-May-15	04-May-16
2143	Rain Test Spray- head Piping, UL50, MIL- STD-108E	Hermon Laboratories	WS1	2143	02-Jun-15	02-Jun-16
3633	Tape-measure, 8 m	The Stanley works Israel Ltd	33-198	NA	20-Dec-15	20-Dec-16
2190	Vibration Test System (Amplifier #SP6893-011/1, Remote Control Panel #SP6963-008/1, Vibrator #SP6893- 005/1, Slip Table, Driver Bar, Pomp, Fan, Head Expander)	Ling Dynamic Systems	V875	SP6963- 005/1- 011/1	07-May-15	07-May-16
3460	Precision Barometer, 870 - 1050 hPa	LUFFT Mess- und Regeltechnik GmbH	DKD-K- 26701	100469	07-May-14	07-May-16
4020	Temp. & Humidity Meter, (-50 - +70) deg, (20 - 99)% RH	Mad Electronics	HTC-1	NA	07-Sep-15	07-Sep-16
4888	APEX SL VIBRATION CONTROLLER	Unholtz-Dickie	Apex SL	1244	31-Mar-15	31-Mar-16
3953	Isotron Accelerometer 100.2 mV/g	Dytran Instruments Inc.	3256A2	10373	12-Mar-15	12-Mar-16
3960	Isotron Accelerometer 10.2 mV/g	Dytran Instruments Inc.	3049E1	711	12-Mar-15	12-Mar-16
3013	ED&D Universal Spring Hammer	Educated Design & development, Inc.	F 22.50	11145127	29-Dec-14	29-Dec-16





8 APPENDIX B Test laboratory description

The tests were performed at Hermon Laboratories Ltd., which is a fully independent, private Environmental, EMC, Radio, Product safety and telecommunication testing facility recognized through the entire world. The Laboratory is accredited by American Association for Laboratory Accreditation (A2LA, USA) for Environmental testing (Certificate No. 0839.04, Mechanical testing).

Address:P.O. Box 23, Binyamina 30500, Israel.Telephone:+972 4628 8001Fax:+972 4628 8277e-mail:mail@hermonlabs.comwebsite:www.hermonlabs.com

Person for contact: Mr. Alex Usoskin, CEO.

9 APPENDIX C Abbreviations and acronyms

°C	degree Celsius
cm	centimeter
dB	decibel
EUT	equipment under test
g n	acceleration due to gravity
HL	Hermon Laboratories
hPa	hectopascal
Hz	Hertz
kg	kilogram
m	meter
min	minute
ms	millisecond
oct	octave
рН	acidity scale
RMS	root mean square
RH	relative humidity
S	second



10 APPENDIX D Tests specifications

1.	EN 50130-5:2011	Alarm systems - Part 5: Environmental test methods
2.	IEC 60068-2-1:07	Environmental Testing - Part 2: Tests – Tests A: Cold
3.	IEC 60068-2-2:07	Environmental Testing - Part 2: Tests - Tests B: Dry Heat
4.	IEC 60068-2-6:07	Environmental testing - Part 2: Tests - Test Fc: Vibration (Sinusoidal)
5.	IEC 60068-2-27:08	Environmental Testing - Part 2: Tests - Test Ea and Guidance: Shock
6.	IEC 60068-2-30:05	Environmental Testing - Part 2-30: Tests - Test Db: Damp Heat, Cyclic (12 h + 12 h cycle)
7.	IEC 60068-2-75:97	Environmental testing - Part 2: Tests - Test Eh: Hammer Tests
8.	IEC 60529:89+A1:99	Degrees of Protection Provided by Enclosure (IP Code)
9.	Impact_TP-2_2011	Impact Test Procedure according to EN 50130-5 and IEC 60068-2-75 Test Ehb
10.	Temperature and humidity TP-9_2015	Temperature And Humidity Test Procedure according to ETSI EN 300 019-2-0,-1,-2,-3,-4,-5,-6,-7,-8, IEC 60721-4-1,-2,-3,-4, MIL-STD-202G, MIL-STD- 810 B, C, D, E, F, G, RTCA DO-160D, E, F, G, IEC 60068-2-1, -2, -14, -30, - 38, -56, -78, ASTM D 4332, ASTM F1980 and GR-63-CORE standards
11.	Vibration and shock TP-7_2014	Vibration And Shock Test Procedure according to MIL-STD – 810 B, C, D, E, F, G, MIL-STD-167 -1A, GR-63-CORE, IEC 60068-2-6, -27, -29, -64, RTCA DO-160D, E, F, G, ASTM D999 and ISTA 2A standards
12.	Water IP Code TP-7_2014	Water Test Procedure according to IEC 60068-2-18, IEC 60529 standards



Parameter	Uncertainty estimation at 95% confidence		
rarameter	Calculated	Limit	
Air pressure	± 1.16 mBar	± 4.1 mBar	
High (Low) temperature	± 1.8°C	± 2 (3)°C	
Relative humidity	± 2.86 %	± 5.0 %	
Sine acceleration	+14.8/-13.8 %	+41/-30 %	
Shock acceleration	+7.2/-8.2 %	±20.0 %	
Water rate	3.6 %	5 %	
Wind velocity	5 %	10 %	

11 APPENDIX E Measurement uncertainties

END OF TEST REPORT