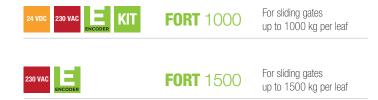


FORT 1000 / 1500



Electromechanical actuators for sliding and cantilever residential gates up to 1000/1500 kg.





In residential and industrial contexts, the actuators in the Fort line offer an attractive and intelligent solution. The integrated control unit provides access to a vast range of features including deceleration phase and operation time programming.



ARTICLE	FORT 1000 24V	FORT 1000 24V MG E	FORT 1000 230V	FORT 1000 230V MG E	FORT 1500 230V MG E
Voltage	230 VAC 50 Hz	230 VAC 50 Hz	230 VAC 50 Hz	230 VAC 50 Hz	230 VAC 50 Hz
Operating power supply	24 VDC	24 VDC	230 VAC	230 VAC	230 VAC
Power consumption	150 W	150 W	340 W	340 W	460 W
Max. absorption.	6,2 A	6,2 A	1,5 A	1,5 A	2,0 A
Max. thrust	900 N	900 N	900 N	900 N	1400 N
Duty cycle	Intensive use	Intensive use	50%	50%	50%
Protection degree (IP)	IP44	IP44	IP44	IP44	IP44
Insulation class	2	2	1 (earthing)	1 (earthing)	1 (earthing)
Working temperature	-20°C / +50°C	-20°C/+50°C	-20°C/+50°C	-20°C/+50°C	-20°C / +50°C
Max. gate weight	1000 Kg	1000 Kg	1000 Kg	1000 Kg	1500 Kg
Rack module	M4	M4	M4	M4	M4
Encoder	-	Yes	-	Yes	Yes
Speed	0,17 m/s	0,17 m/s	0,17 m/s	0,17 m/s	0,17 m/s
Weight	12 kg	12 kg	12,4 kg	11,7 kg	12,6 kg





PRACTICAL



Integrated control unit and receiver. Led function setting and trimmer adjustment for easy programming and diagnosis.

MECHANICAL MADE IN COMUNELLO



Perfectly-matching metallic transmission gears. The motor support bearings guarantee quiet movement even under full

SAFE



The irreversible motor protects the gate against any accidental or willful forcing. Easy-opening emergency release mechanism with key and aluminium handle

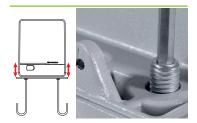
LIMIT STOPS



Versions with mechanical or magnetic limit Programmable automatic/semiautomatic

limit switch, timer and speed reducer

FIXING

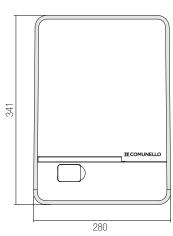


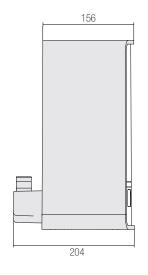
Height and plane adjustment with the fixing accessories provided.

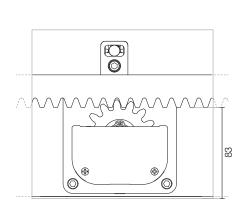
OBSTACLE DETECTION



Optional versions with Encoder for more accurate and safer deceleration.







MAIN FITTINGS





DART PHOTOCELLS





SWIFT LED BLINKING WARNING LIGHTS



AC 210 MODULE 6 SPROCKET



VICTOR 2 RC 2 CHANNEL, ROLLING CODE REMOTE CONTROL



AC 240 INDUCTIVE SENSOR



INDEX KEY SELECTOR SWITCH





AC 200
MAGNETIC LIMIT
SWITCH KIT

AC 205
MAGNETIC LIMIT
SWITCH





269 PRESSURE-SENSITIVE SAFETY TRIM



TACT RADIO DIGITAL SWITCH WITH RADIO CONTROLLED KEYPAD



MAST 50 EXTRUDED ALUMINIUM COLUMN H 50 CM